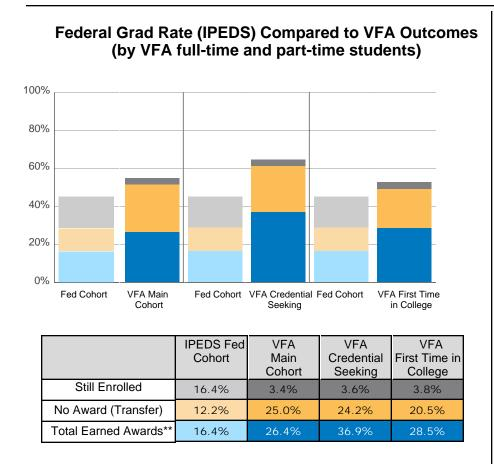
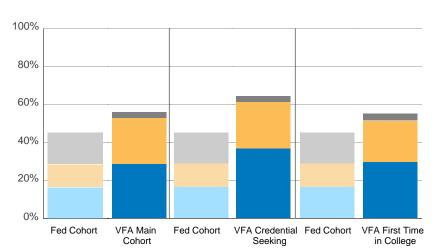
Comparison of the college's IPEDS (federal) graduation rate to the college's VFA Six-Year Outcomes



Federal Grad Rate (IPEDS) Compared to VFA Outcomes (by VFA full-time students)



	IPEDS Fed Cohort	VFA Main Cohort	VFA Credential Seeking	VFA First Time in College
Still Enrolled	16.4%	3.2%	3.3%	3.7%
No Award (Transfer)	12.2%	24.3%	24.5%	21.7%
Total Earned Awards**	16.4%	28.4%	36.6%	29.7%

**VFA Total Earned Awards = Bachelor's degrees, associate degrees and certificates.

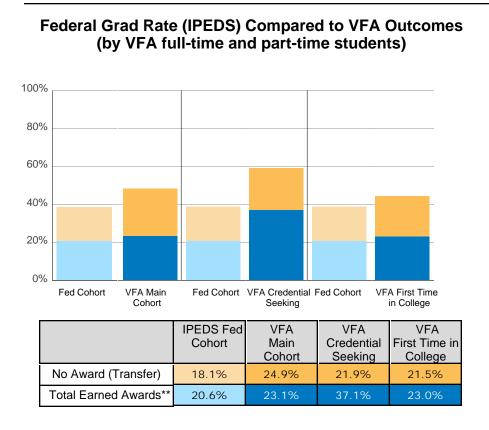
Federal Graduation Rate Cohort:

• Fall entering, first-time, full-time degree seeking students. For more information: http://nces.ed.gov/ipeds/glossary/index.asp?id=812

VFA Cohort Types:

- Main Cohort: fall entering, first time at reporting institution, "all students".
- Credential Seeking: fall entering, earned 12 credits by end of year two.
- First Time in College: fall entering, first time in any post-secondary institution.

All VFA college's comparison of IPEDS (federal) graduation rate to VFA Six -Year Outcomes



100% 80% 60% 40% 20% 0% Fed Cohort Fed Cohort VFA Credential Fed Cohort VFA First Time VFA Main Seeking Cohort in College VFA VFA VFA **IPEDS** Fed First Time in Cohort Main Credential Cohort Seeking College No Award (Transfer) 18.1% 24.2% 23.2% 22.6% Total Earned Awards* 20.6% 30.5% 39.6% 29.7%

Federal Grad Rate (IPEDS) Compared to VFA Outcomes (by VFA full-time students)

**VFA Total Earned Awards = Bachelor's degrees, associate degrees and certificates.

Federal Graduation Rate Cohort:

• Fall entering, first-time, full-time degree seeking students. For more information: http://nces.ed.gov/ipeds/glossary/index.asp?id=812

VFA Cohort Types:

- Main Cohort: fall entering, first time at reporting institution, "all students".
- Credential Seeking: fall entering, earned 12 credits by end of year two.
- First Time in College: fall entering, first time in any post-secondary institution.